

Nya Svensk FastighetsFinansiering

Credit Comment

- Nya Svensk FastighetsFinansiering AB (nSFF) is basically a funding vehicle for the owners that offers investors secured lending through a highly resilient structure.
- We view nSFF as a BBB+ issuer with a stable outlook.
- All bonds issued by nSFF share securities in a pledged security pool.

BBB+ issuer rating with a stable outlook

Based on the underlying credit strength of the sponsors and the credit enhancement related to the structure, we assign a credit rating of BBB+ to nSFF. This is in line with our previous rating for Svensk FastighetsFinansiering (SFF). Although we have identified a number of improvements in the general structure, some items are weaker. On the positive side, we note, e.g., the stronger sector and geographical diversification. On the negative side, we note, e.g., that 100% mortgage certificates are not required at inception. As all pledged assets are pooled and any of these could be disposed of in a constraint situation, the effective rating is estimated to be BB+ in the pool, reflecting the two stronger sponsors. Adding the credit enhancement in the structure (e.g. mortgage certificates, cash reserve, guarantees, springing lien and shares in borrowers) a three notch upgrade is however motivated.

Five Nasdaq OMX companies as sponsors

Fabege (BBB-) is one of the largest listed property companies in Sweden with a clear focus on central Stockholm. Retail and offices are the main components of the real-estate portfolio. Wihlborgs (BB+) is entirely focused on the Öresund region. Its properties are mainly offices. Both companies have relatively modest LTVs of about 50%. Platzer (BB-) is one of the largest commercial-property companies in Gothenburg with a concentration of office properties, including some governmental lease contracts. Diös (BB) is active in northern Sweden with a clear focus on major regional cities, and on office and residential properties. Catena (BB-) owns and manages mainly logistic properties located in major hubs in southern Sweden.

Major restrictions and covenants in the structure

A significant number of restrictions and covenants are included in the structure, both on the property level and on the portfolio level. LTV is to be maintained within certain limits depending on the property type, and no borrower (sponsor) may account for more than 50% of total outstanding secured loans. The financing vehicle (nSFF) must have an equity ratio of no less than 10% and possess a cash reserve of minimum 4.75% of the secured loans. *Important information*

Swedbank has been appointed lead manager in a possible nSFF capital markets transaction. This report is not to be viewed as a buy, sell or hold recommendation of existing or future financial instruments. The research is based on public information only.

Credit strengths

- Bonds backed by properties without other encumbrances and backed by the sponsors (owners).
- Adequately strong sponsors and borrowers in the structure with long histories and market experience. They are all listed on Nasdaq OMX.
- Favorable real-estate market conditions and good funding conditions at the moment.
- Significant sector and geographical diversification, and thus low concentration risk.
- Proven market access through SFF, which issued its first secured bond in December 2011.

Credit weaknesses

- Legal and operational risks related to the design of the secured structure.
- Potential exposure to lessattractive market areas and properties outside larger cities.
- Stand-alone credit quality among sponsors is typically in the broader BB category.
- Sensitivity to a (severe) downturn in the Swedish real-estate market and increases in interest rates.
- At inception, 100% mortgage certificates are not required. Recovery risk with regards to springing lien.

Ingvar Matsson, PhD +46 8 700 9349 *ingvar.matsson@swedbank.se* Maria Gillholm +46 8 700 9153

maria.gillholm@swedbank.se



nSFF credit risk profile

Our rating view of BBB+ reflects the combination of owners' (sponsors') underlying credit strength and the credit risk enhancements as defined by the structure itself and the various restrictions and covenants that apply to it. To a large extent, nSFF mirrors the proven and resilient structure of SFF. Our outlook for the rating is stable. Note that the rating refers to both the company (nSFF) and the bond issue in this case.

Rating rationale

nSFF is an indirectly owned joint venture (JV) among Fabege, Wihlborgs, Platzer, nSFF is jointly owned by five Catena and Diös, each of which hold 20% of the common stock in nSFF. The well-established real-estate fundamental stand-alone credit strength of these companies ranges from BBB- to companies BB-, in our view. All of these companies are listed on Nasdaq OMX and thus have proven capital-market access, including the bond market in some cases. The five sponsors (owners) offer adequate sector and geographical diversification, which is stronger than for "old" SFF (which had three owners). We also note the low country risk (Sweden with a rating of Aaa/AAA) and the relative stability of the real-estate market. The relatively low concentration risk partly mitigates the potential negative effects of any regional (idiosyncratic) downturn. Properties are also sufficiently distributed among various types, ranging from offices in central Stockholm to logistics properties located at road/railroad hubs. All bonds issued by nSFF share securities in a pledged security pool, which is High degree of debt basically the heart of the nSFF structure. Apart from the minimum 50% mortgage protection for bond holders certificates at inception, a high degree of debt protection for the bond holders lies in the pledged shares in the property-holding company (the company holding the pledged property); the issued guarantee from the sponsor; the springing lien mortgage, which is triggered at 70%/75% LTV, and the issued promissory notes. Pledged properties have no other encumbrances. The guarantee also means that bonds are ultimately backed by the general capacity of the sponsors. Altogether, therefore, there are a number of defense lines, as defined by the structure that must consecutively fail in order to inflict a credit loss for a bondholder. In the previous structure (SFF), 100% mortgage certificates were required at inception. Notice that an alternative route to liquidation is divestment of the shares, which is quicker in a normal situation. In several respects, nSFF can be viewed as a bank lending to its sponsors. The financing vehicle itself (nSFF) is also constrained by a number of financial nSFF constrained by various covenants. A minimum equity ratio of 10% applies, as do dividend restrictions - no covenants dividend distributions are allowed without prior Security Agent approval. nSFF is initially capitalized with only SEK 5mn. nSFF should hold a minimum 4.75% of cash based on total outstanding secured loans, and investments are restricted to highly liquid and creditworthy securities, such as Swedish benchmark covered bonds (rated AAA) or Swedish government benchmark bonds. When compared with SFF, the constraints on nSFF are somewhat looser. Notice, however, that nSFF is designed to be income and cash-flow neutral. On the portfolio level, several restrictions apply. No single borrower may account Various portfolio restrictions for more than 50% of total outstanding secured loans. Properties judged as higher apply risk, such as hotels and restaurants are not allowed to correspond to more than 5% of total loans (20% for tax code 4XX). A minimum of 65% of office properties must be located in Stockholm, Gothenburg and/or Öresund. Only certain geographical

areas are permitted otherwise.



Regular valuations and compliance checkpoints Valuations of properties are to take place on a regular basis. They are to be carried out both by external agencies and by the sponsors themselves. Full market valuations and desktop valuations will be performed on a rolling basis. On a quarterly basis, compliance certificates are to be submitted to the Security Agent. A general three-month remedy period applies for most restriction/covenant violations.

Country and general industry risk

Low country risk nSFF operates entirely in Sweden (Aaa/AAA), which is positive from a country risk perspective. Standard & Poor's ranks Sweden as a 1 (i.e. very low risk by their definition) in its country-risk assessment framework. Key strengths include the competitive economy, prudent economic policies, the low government-debt burden and modest inflation.

Relatively low industry risk We view industry risk in the real-estate sector as relatively low, mainly because most business is conducted under long-term, non-cancellable leases. Even if leases are cancellable (i.e., in residential real estate), demand characteristics tend to be favorable and typically support cash-flow stability. Urbanization is a strong trend in Sweden due to high immigration and a birth surplus, which makes the demand for housing high in most large cities. At the same time, Sweden's level of investment in housing is one of the lowest in Europe, which explains the lack of vacancies in larger cities.

Sensitivity to economic cycles and potential market bubbles Key industry risk factors include sensitivity to economic cycles and potential market bubbles arising from the overvaluation of assets. Moreover, competition for tenants and properties can be intense. Given the significant amount of capital needed to acquire, develop and maintain properties, the sector is sensitive to funding conditions and interest-rate fluctuations. The real-estate sector is scored as a 2 (low risk) under Standard & Poor's industry-risk framework. Other low-risk sectors found in this category include health-care equipment, pharmaceuticals and branded non-durables. We also notice the tax issues under new proposed changes in Swedish regulations (law).



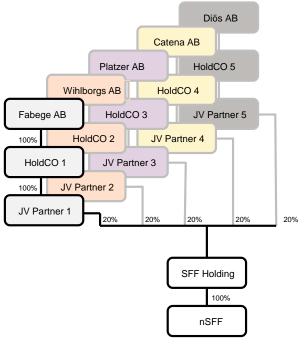
The structure

In general, the setup aims at effective capital-market access and optimized risk mitigation with flexibility for the potential borrowers (sponsors). Basically, the financing vehicle, nSFF, will act as a bank for the owners, thereby broadening their spectrum of financing opportunities. Thus, the credit risk is defined by the fundamentals of the owners and the credit-enhancement features built into the structure.

Group structure

nSFF is an indirectly owned joint venture (JV) among Fabege, Wihlborgs, Platzer, Catena and Diös, each of which hold 20% of the common stock in nSFF. These five companies are well established on the Swedish real-estate market. SFF Holding is an SPV solely set up for the ownership of nSFF. nSFF is initially capitalized with SEK 5mn but must always keep a minimum equity ratio of 10% with capitalization in connection with any transaction.

The general structure



Source: Swedbank

All borrowers are 100%owned subsidiaries of the sponsors

nSFF is a joint venture

estate companies

among five Swedish real-

Operations in nSFF are limited to lending to the five HoldCos in the structure and the funding of these operations in the capital markets. The HoldCos pass on funds to the ultimate borrowers, all of which are 100%-owned subsidiaries of the sponsors. All lending is secured with promissory notes, existing mortgage certificates, a springing lien, shares in the ultimate borrower and an on-demand guarantee from the relevant sponsor. Operations are limited by a significant number of covenants and compliance restrictions, which are followed up regularly by the Security Agent. There are no employees in nSFF, as all related administration is outsourced to service suppliers. nSFF has now been an active issuer on the market for more than one year.

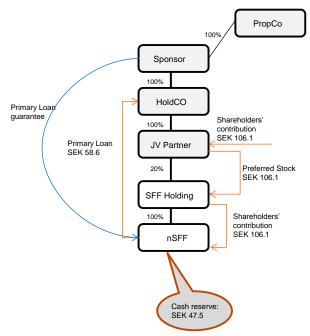


All revenant entities capitalized before a bond issue

Transaction structure – preparation for a bond issue

Prior to a bond issue, the relevant JV partner is capitalized. In the figure below a SEK 1,000mn bond issue is illustrated – all other numbers refers to that size. SFF Holding issues preferred stock, which is subsequently acquired by the relevant JV partner. SFF Holding then makes a correspondingly large capital contribution to nSFF, ensuring at least a 10% equity ratio. Thereafter, nSFF extends a primary loan to the relevant HoldCo that corresponds to the difference between the shareholder's contribution and the minimum cash reserve of 4.75% in nSFF. Cash may be invested only in low-risk instruments: on-demand bank accounts, Swedish benchmark covered bonds (AAA), Swedish government benchmark bonds, Swedish municipal bonds/CP (AA-) and benchmark Kommuninvest bonds.

Preparation for a bond issue of SEK 1,000mn



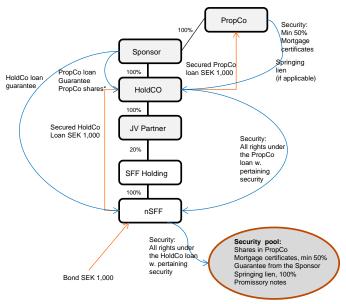
Source: Swedbank

Primary loans and	In favor of nSFF for the primary loan, the ultimate sponsor issues a guarantee.
corresponding guarantees	When the bond matures, the primary loan is repaid and the funds, as well as the cash reserve, are used to repurchase the outstanding preferred stock. However, this only occurs after full repayment of the relevant bond. Note that the primary loans are merely of theoretical interest, and that they are significantly smaller in nSFF than in SFF with its stipulated capital ratio of more than 30% in the financing vehicle (instead of more than 10%).
	Transaction structure – a bond issue
Strong security package	When a bond is actually issued by nSFF (still assumed to be SEK 1,000mn in all figures), nSFF extends a secured loan to the relevant HoldCo of the same size. The HoldCo then extends a secured loan to the relevant PropCo, which is the sponsor- owned entity owning the property to be financed by the bond issuance. The sponsor issues a guarantee in favor of the HoldCo for the PropCo loan, and the sponsor pledges 100% of the shares in the PropCo to the HoldCo. In the next step, the sponsor issues a guarantee in favor of nSFF for the HoldCo loan. The PropCo must pledge mortgage certificates covering at least 50% of the PropCo loan to the HoldCo. However, if there are already mortgage certificates in place (potentially more than 50%), they must be pledged so that the 50% is only a minimum requirement.
Springing liens 100%	The PropCo must prepare applications for mortgage certificates covering the outstanding PropCo loan and submits the applications to the HoldCo (springing lien), if applicable (to be held by the Security Agent). The HoldCo pledges all rights under the



PropCo loan and the pertaining security to nSFF, and nSFF pledges all rights under the HoldCo loan and the pertaining security to the Security Agent to form the security pool. In the event that a PropCo pledges mortgage certificates that cover 100% of the PropCo loan, the sponsor will not be required to pledge the shares in the PropCo. Instead, the corresponding cash reserve is increased by 1 percentage unit from 4.75% to 5.75%. In a bankruptcy situation, a receiver may claim recovery of collateral not pledged in connection with the loan transaction if the pledging occurs more than three months before the bankruptcy, which is basically a recovery risk with regard to springing mortgages. Mitigations in this regard include the negative pledge, as there are no other material creditors and no remedy because mortgage certificates are registered as soon as the LTV trigger is violated and the fact that the shares in the Propco are pledged and can be accelerated.

Transaction structure for a bond issue of SEK 1,000mn

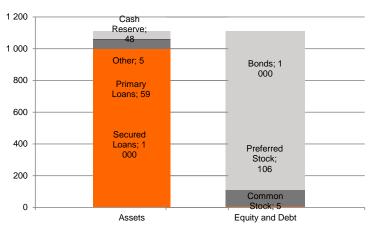


Source: Swedbank

The balance sheet of nSFF is rather artificial

nSFF's balance sheet following a SEK 1,000mn bond issuance is set out in the figure below. The asset side is primarily the secured loans in addition to the primary loans and the cash reserve. The equity and liabilities side is primarily the bond and the preferred stock. Once again, we stress that the formally rather weak balance sheet and general financial profile of nSFF are not key credit concerns in the structure (compare with the balance sheet of a bank).

nSFF's balance sheet following a bond issue of SEK 1,000mn







Stress test of the structure

In order to test the general resilience of the structure, we performed a stress test. The resilience test basically evaluates the residual credit (capital) loss risk for an investor in the structure, or the likely negative outcome if losses materialize, which is the very core of credit risk analysis. Parameters stressed include, for example, the haircut at disposals of assets, Stibor levels, number of borrowers in payment default or guarantees not being fulfilled.

Resilient structure limits potential credit losses

In our stress case, we assume a total of SEK 8,000m in outstanding bonds and we assume that sponsors have borrowed pro-rata (i.e., 20% each). The initial weighted LTV is assumed to be 67.5%, which is basically the maximum allowed LTV. The initial cash reserve is SEK 380m, which is 4.75% of the outstanding secured debt, which is probably on the low side. The three-month STIBOR is set at 100bp, and we assume a 25bp spread on primary loans and excess cash. The spread on outstanding bonds is set at 100bp on average. An effective tax rate of 22% is applied.

The time period from default to actual asset disposal is assumed to be five quarters, where the default is assumed to take place at the end of Q1 in the model and asset disposal at the end of Q6. Three of the five borrowers (i.e., 60%) are in payment default in our stressed scenario. In addition, we assume that sponsor guarantees are not fulfilled.

The LTV at the time of asset disposal is set at 78%. We apply a 25% market value (MV) haircut at disposal. Effectively, this means that market values are assumed to fall by 35% from inception to disposal. The annual rolling costs (nSFF) are estimated at SEK 3m.

Cash flow in our stressed scenario

Cash Flow	Q1	Q2	Q3	Q4	Q1	Q2	Q3	Q4
Interest income	40,0	16,0	16,0	16,0	16,0	16,0	16,0	16,0
SG&A	-0,8	-0,8	-0,8	-0,8	-0,8	-0,8	-0,8	-0,8
Interest and fee expense	-40,0	-40,0	-40,0	-40,0	-40,0	-40,0	-16,0	-16,0
Cash flow from Security Lending before CEI*	-0,8	-24,8	-24,8	-24,8	-24,8	-24,8	-0,8	-0,8
Interest income Primary Loans	1,59	0,64	0,64	0,64	0,64	0,64	0,64	0,64
Interest income cash				4,5				2,4
Paid tax	-0,18	0,00	0,00	0,00	0,00	0,00	0,00	-0,5
Cash flow before CEI and Financing activities	0,7	-24,1	-24,1	-19,6	-24,1	-24,1	-0,1	1,8
Income from security disposal due to bankruptcy	0,0	0,0	0,0	0,0	0,0	4 615,4	0,0	0,0
Change in funding from security disposal	0,0	0,0	0,0	0,0	0,0	-4 800,0	0,0	0,0
Dividends/new share issues	-0,7				0,0			
Cash flow from CEI and Financing activities	-0,7	0,0	0,0	0,0	0,0	-184,6	0,0	0,0
Cash flow for the period	0,0	-24,1	-24,1	-19,6	-24,1	-208,7	-0,1	1,8
Opening balance cash and cash equivalent	380,0	380,0	355,9	331,8	312,2	288,1	79,3	79,2
Closing balance cash and cash equivalent	380,0	355,9	331,8	312,2	288,1	79,3	79,2	81,0
* Credit Event Items								

Source: Swedbank

No capital loss or suspended coupons

Compatible with a BBB+ rating Under the assumptions outlined above, nSFF can accommodate a 60% payment default and a haircut of more than 35% in MW, which is equivalent to more than SEK 4.1bn of the SEK 11.8bn collateral value, without capital loss or suspended coupons for the investors.

We acknowledge that one can always argue for more aggressive assumptions to be implemented in a stress case. These might include a three-month STIBOR of 8%, all borrowers in default or a 50% dip in market values. It should also be noted that the

Harsh assumptions in our stress case

test

Three borrowers out of five

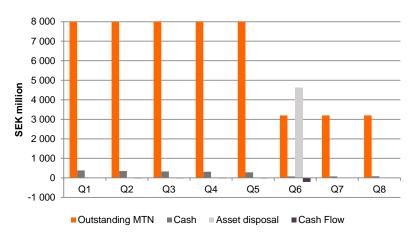
in default under the stress

Haircut in market value applied



cash reserve increases by one percentage unit should 3m STIBOR be above 300bp, with yet one percentage unit should 3m STIBOR be above 600bp and finally another percentage unit should 3m STIBOR be above 900bp. However, the rating should basically reflect the extent to which assumptions must be aggressive in order to inflict a credit loss for the investor. The more aggressive the assumptions need to be, the stronger the rating (a type of "distance to default"). Our proposed BBB+ rating takes this into account.





Source: Swedbank



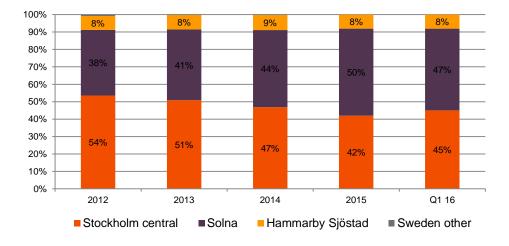
Sponsors

The five sponsors are all real-estate companies with a significant track record and are all listed on the Nasdaq OMX. The fundamental stand-alone credit strength of these companies ranges from BBB- to BB-, in our opinion. Operations cover several regions, including Stockholm City and Gothenburg, as well as several property types, ranging from offices to specialized logistic properties.

Fabege (SWB: BBB-)

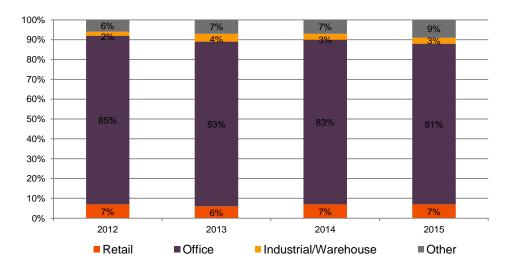
Fabege is one of the largest listed property company in Sweden with a market portfolio value of SEK 40.5bn. It owns and manages 83 properties. As well as being large in size, Fabege's portfolio is highly concentrated as it is solely focused on the central Stockholm market area. Submarkets include central Stockholm, Solna, Hammarby Sjöstand and some other areas located near central Stockholm. On the positive side, Stockholm has a lower vacancy risk than other cities, even though market values can be volatile. Fabege focuses predominantly on offices and, to a lesser extent, on retail and industrial warehouses. Fabege's operations revolve around large development projects in the Stockholm area, which increases the development and concentration risks. The company's share of development accounts for about 12% of total market value, which is in the high end. The company has relatively stable but somewhat high vacancy rate of 7% and a relatively short weighted average lease period of 3.6 years.

Geographic distribution of Fabege's portfolio over time



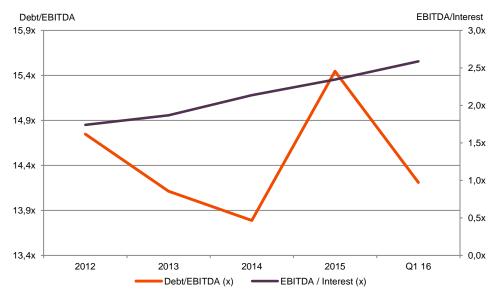


Fabege's portfolio by property type



Source: Company reports, Swedbank

Fabege has a significant financial risk profile including, an LTV of about 48% and debt/debt plus equity of about 52%. The EBITDA/interest coverage is somewhat low but still adequate at 2.4x. The debt maturity of 4.8 years is adequate and slightly above average, but the interest maturity is quite short at 3.2 years, in our opinion. An increase in interest rates would affect Fabege more than other companies due to its relatively short interest fixing.

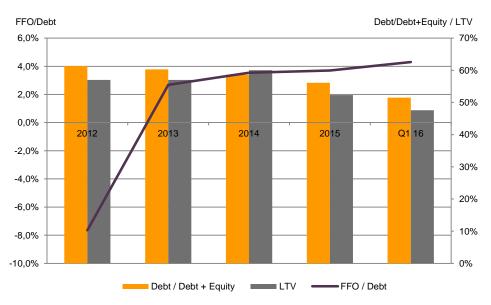


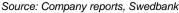
Core credit metrics

Source: Company reports, Swedbank



Supplemental credit metrics

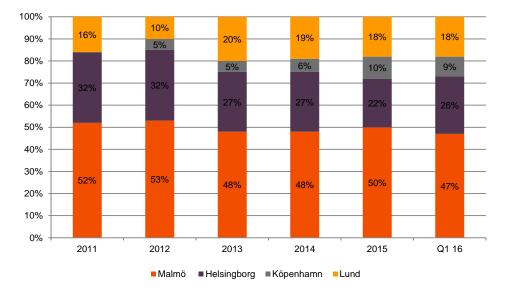




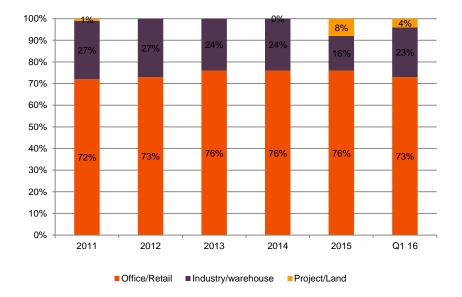
Wihlborgs (SWB: BB+)

Wihlborgs was founded in 2005 and has been listed on NASDAQ OMX since May 2005. Wilhborgs is a medium-sized listed real-estate company with a combined market value of its properties of SEK 29bn. The company owns and manages 272 properties, and focuses on offices and retail. It also has some industrial/warehouse properties. When Wihlborgs was separated from its parent company, Fabege, it focused on the Öresund area, while Fabege focused on the Stockholm area. Wihlborgs is geographically diversified among Malmö, Lund, Helsingborg and Copenhagen. The large holdings in Malmö imply some market concentration. However, these are strong and stable submarkets in the Öresund region. Project developments elevate the risk in Wihlborgs' portfolio with a significant share of total values. However, we note the successful completion of MaxLab. The company has a relatively high vacancy rate of 12% (excluding project 9%) and a relatively short weighted average lease period of 3.9 years.

Geographic distribution of Wihlborg's portfolio over time



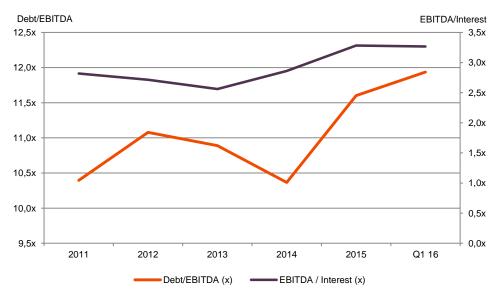




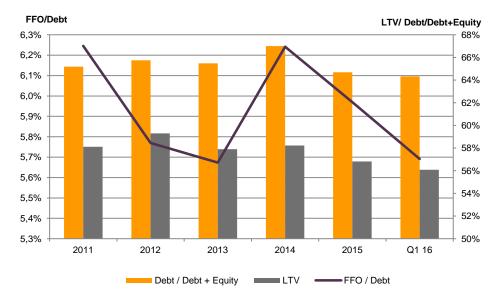
Wihlborg's portfolio by property type

Source: Company reports, Swedbank

The company has high debt leverage. At the end of March 2016, LTV was about 56% and debt/debt plus equity was about 64%. The EBITDA/interest coverage is adequate at 3.3x. Wihlborgs' financial targets include interest coverage of at least 2.0x, an LTV of a maximum of 60% and solidity of more than 30%. As for many real-estate companies, we view the proposed new tax regime and future increases in interest rates as threats. An increase in interest rates would affect Wihlborgs, but slightly less than some peers, as the company's interest fixing (4.1 years) is comparatively longer. Debt maturity is short at 3.1 years. Financial flexibility is adequate



Core credit metrics



Supplemental credit metrics

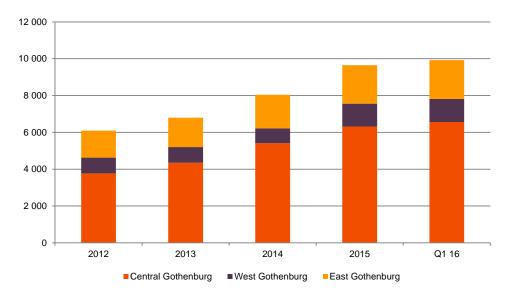
Platzer (SWB: BB/BB-)

Platzer is a small, listed real-estate company with a portfolio of SEK 9.9bn. Platzer is purely focused on the Gothenburg area, which implies low diversification and concentration risk. The company owns, manages and develops 58 properties with a lettable area of 463,000sqm (as of the end of March 2016). However, most of its properties are located in the central and western parts of the city. Platzer has a dominant market position in the areas Northern Gårda and Högsbo.

Platzer has a total of 600 tenants. The largest 20 tenants represent 33% of the total rental value, which indicates relatively good tenant diversification, especially given the relatively small sized portfolio. Governmental lease contracts include Länsförsäkringar, Domstolsverket and Migrationsverket. Platzer focuses on commercial properties and the larger part of its portfolio consists of office properties. Platzer is actively developing its properties by rebuilding and by building new properties. This is can be viewed as a risk depending on the degree of pre-let. Gothenburg is a city in which many developments are taking place. Currently Platzer is involved in larger projects in Northern Gårda, Högsbo and Lilla Bommen. The company's vacancy rate is 7%, which is average relative to peers. The average remaining lease period of 4 years is on the short side.

Source: Company reports, Swedbank

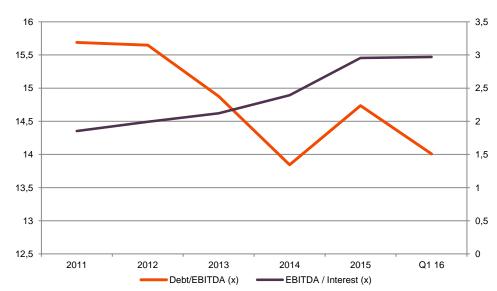




Geographic distribution of Platzer's portfolio over time

Plazer is leveraged, but credit metrics have been relatively stable. At the end of March 2016, the company had an LTV of about 57%, debt/debt plus equity of 61% and debt/EBITDA of about 14x. The EBITDA/ interest coverage for LTM Q1 2016 was 3x. However, Plazer's financial targets include coverage of 1.5x, which is weak for a commercial property company. Financial flexibility is adequate.

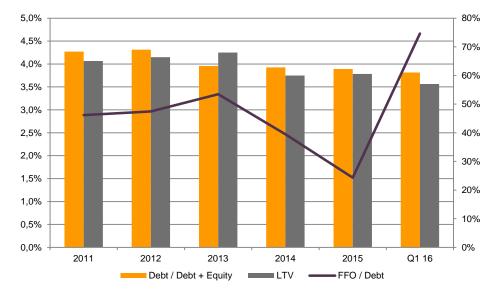
Increased interest rates would affect Plazer in a similar manner to peers, as the company has about 4.6 years in interest fixing, which is adequate. Debt maturity is short at 2.3 years. Financial flexibility is adequate.



Core credit metrics

Source: Company reports, Swedbank





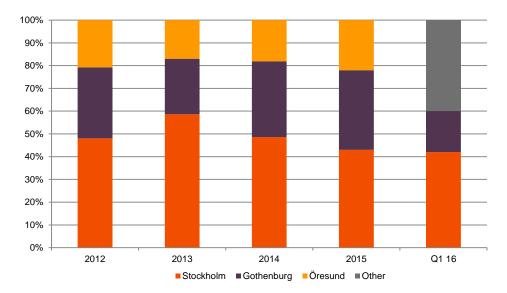
Supplemental credit ratios

Source: Company reports, Swedbank

Catena (SWB: BB-)

Catena AB was listed on Nasdaq OMX in April 2006, after being distributed to the shareholders by its original owner Bilia. In 2010-2011, Catena divested almost all of its property portfolio, except a development project in Solna which consisted of 40,000 sqm of lettable area. In 2013, Catena bought 100% of the equity shares in Brinova Logistics AB. In the same year, operating locations were established in Stockholm, Gothenburg and Öresund to bring the company closer to its desired tenant groups. Today, the company also operates in these areas' strong and stable submarkets





Source: Company reports, Swedbank

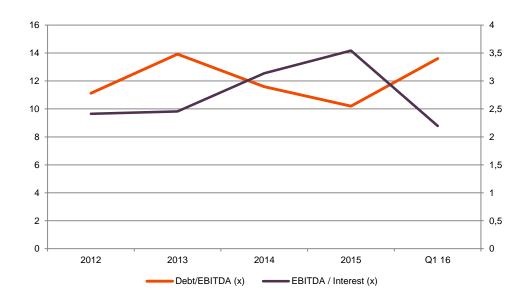
Catena is a small property manager, managing 47 properties, most of which are logistics properties; with a market value of SEK 10.1 bn. The company essentially doubled in size when it acquired Tribona during autumn 2015. Its properties have a lettable area of 1,1459,800 sqm. The company has a strategic focus on logistic, warehouse and industrial properties in important locations. Catena focuses on



medium- to high-risk properties, and it operates in A-locations. Due to the small size, there is no significant diversification. The company's vacancy rate of 14% is very high, which is the highest among our shadow-rated peers. The average remaining lease period of 2.9 years is short for a logistics property company. The company has a significant share of project development. Catena is involved in project developments. In September 2014, Catena and Peab AB together invested SEK 240m through a jointly owned company in a new terminal for DHL Freight in Sunnanå (outside Malmö). The lease covers 10 years and will yield an annual rental income of SEK 18.5mn.

The company has relatively high debt leverage. At the end of March 2016, it had an LTV of about 65% and debt/debt plus equity of about 66%. Debt/EBITDA was high 13.6x but is due primarily to the Tribona acquisition; debt is taken on directly on balance sheet and it takes 4 quarters to generate full effect on EBUTDA. The EBITDA/interest coverage is relatively low at this point in the cycle 2.2x. The company has a financial policy of EBITDA/interest coverage of 1.75x, which is weak for a commercial property company. The financial flexibility is likely limited for the company due to the large share of private ownership.

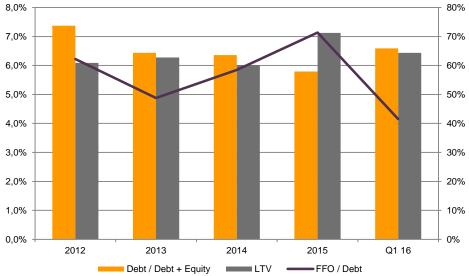
As for many real-estate companies, we view the proposed new tax regime and future increases in interest rates as threats. Increased interest rates would affect Catena by slightly less than peers, as the company has somewhat longer interest fixing (4.8 years) than most peers. Catena has interest rates swaps which mean that 70% of the loan-portfolio interest rate is currently secured. Debt maturity is low at 2.7 years.



Core credit metrics







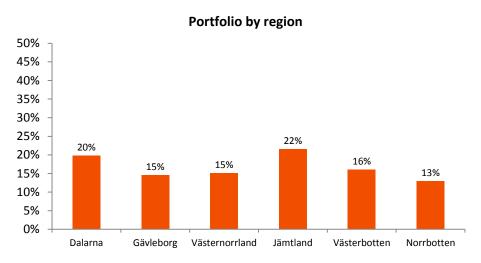
Source: Company reports, Swedbank

Diös (SWB: BB)

Diös Properties was founded in 2005, and it has been listed on Nasdaq OMX since 2006. The company is a relatively small property company with a market value of SEK 13bn, consisting of 313 properties and a lettable area of 1,352,362 sqm. Diös has a diversified portfolio with regard to property types and geographical operating areas. Primarily region is northern Sweden, including the stable regional city submarkets of Dalarna, Gävleborg, Västernorrland, Jämtland, Västerbotten and Norrbotten. The submarkets include Luleå, Umeå, Sundsvall, Östersund, Gävle, Falun and Borlänge. We view the large holdings in these parts of Sweden as slightly negative, as the risks related to vacancies and liquidity on the market are higher than for other areas, such as Stockholm, Gothenburg and Malmö. A positive credit element is the relatively high share (40%) of governmental related tenants. However, the vacancy rate is high at 10.5 % and the weighted remaining lease period is short at 3.2 years.

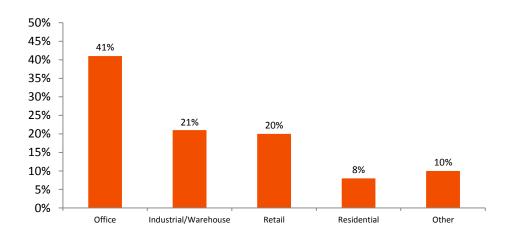


Portfolio by region for Diös



Source: Company reports, Swedbank

Portfolio by property type



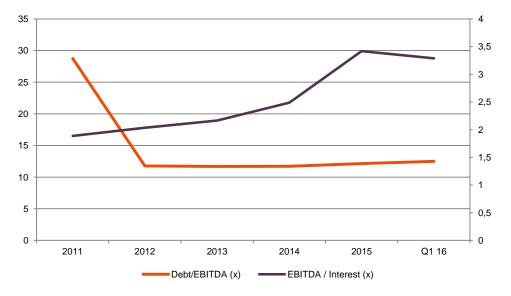
Source: Company reports, Swedbank

The company has high debt leverage. At the end of March 2015, LTV was about 66%, debt/debt plus equity was about 69% and debt/EBITDA was 11.7. The EBITDA/interest coverage was 3.6 for LTM Q1 2016. Diös' financial targets include interest coverage of 1.8x, which is weak. Financial flexibility is adequate.

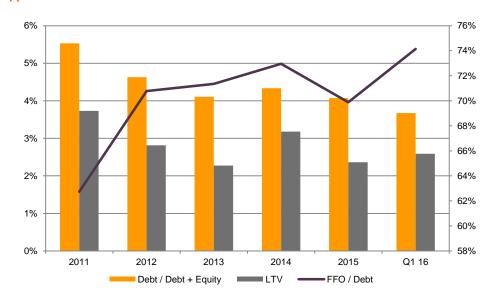
As for many real-estate companies, we view the proposed new tax regime and future increases in interest rates as threats. An increase in interest rates would affect Diös, but less than peers as the company has an adequate interest fixing period (4.3 years) relative to peers. Debt maturity is also adequate at 5.4 years.



Core credit metrics









Information to the customer

Analyst's certification

The analyst(s) responsible for the content of this report hereby confirm that Information to the customer What our research is based on

what our research is based on

Swedbank Large Corporates & Institutions Credit Research (LC&I Credit Research) department bases the research on a variety of aspects and analysis. For example: A fundamental assessment of a company's financial and business profile, current or expected market sentiment, expected or actual changes in a company's credit rating, internal or external circumstances affecting the credit quality of the company and relative assessment of the company compared to peers or other relevant companies.

Trading recommendations for fixed-income securities are mostly base on the credit spread (yield difference between the security and the relevant government bond or swap rate). Based on the type of investment recommendation or credit assessment, the time horizon can range from short-term to 1 year.

Recommendation structure

Swedbank LC&I Credit Research's recommendation structure consists of several levels: issuer, sector and instrument. Depending of the level recommendation, it could be in absolute or relative terms.

Issuer level

Swedbank LC&I Credit Research uses a shadow rating system based on the same terminology as Standard & Poor's ranging from AAA-D.

Credit ratings on issuer level are in absolute terms. In any case, ratings or any kind of research should not be used or relied upon as an investment advice. Changes in ratings are not the equivalent of overweight, market weight or underweight of any of the company's outstanding bonds, commercial papers or credit default swaps. A change in the credit rating indicates our view of the actual issuer and its credit quality. This should not be confused with a recommendation.

Sector level

Strong Overweight/Overweight: the return by increasing exposure to this sector is expected to exceed the return of the credit market in general.

Market weight: the return by having exposure to this sector is expected to be in line with the return of the credit market in general.

Underweight/Strong Underweight: the return by having exposure to this sector is expected to be lower than the return of the credit market in general.

Instrument level

Cash bonds:

Strong Overweight/Overweight: the return by holding this instrument is expected to exceed the return of equivalent bonds, the sector or the credit market in general.

Market weight: the return by holding this instrument is expected to be in line with the return of equivalent bonds, the sector or the credit market in general.

Underweight/Strong Underweight: the return by holding this instrument is expected to be lower than the return of equivalent bonds, the sector or the credit market in general.

Credit Default Swaps:

Buy protection: we expect the CDS-spread to widen more than the spread for peers' CDSs, the sector in general or an aggregated index.

Neutral: we expect the CDS-spread to develop in line with the spread for peers' CDSs, the sector in general or an aggregated index.

Sell protection: we expect the CDS-spread to tighten more than the spread for peers' CDSs, the sector in general or an aggregated index.

Analyst's certification

The analyst(s) responsible for the content of this report hereby confirm that notwithstanding the existence of any such potential conflicts of interest referred to herein, the views expressed in this report accurately reflect their personal views about the companies and securities covered. The analyst(s) further confirm not to have been, nor are or will be, receiving direct or indirect compensation in exchange for expressing any of the views or the specific recommendation contained in the report.

Issuer, distribution & recipients

This report by Swedbank LC&I Credit Research is issued by the Swedbank Large Corporates & Institutions business area within Swedbank AB (publ) ("Swedbank"). Swedbank is under the supervision of the Swedish Financial Supervisory Authority (Finansinspektionen) and other financial supervisory bodies where Swedbank and LC&I have branches. Swedbank is a public limited liability company and a member of the stock exchanges in Stockholm, Helsinki, Oslo and Reykjavik, as well as a member of EUREX.

This report is distributed by Swedbank's branches. In no instance is this report altered by the distributor before distribution.

In Estonia this report is distributed by Swedbank AS, which is under the supervision of the Estonian Financial Supervisory Authority (Finantsinspektsioon).

In Lithuania this report is distributed by "Swedbank" AB, which is under the supervision of the Securities Commission of the Republic of Lithuania (Lietuvos Respublikos vertybinių popierių komisija). In the United States this report is distributed by Swedbank First Securities LLC ('Swedbank First'), which accepts responsibility for its contents. Any United States institutional investor receiving the report, who wishes to effect a transaction in any security discussed in the report, should do so only through Swedbank First. Swedbank First is a U.S. broker-dealer, registered with the Securities and Exchange Commission, and is a member of the Financial Industry Regulatory Authority. Swedbank First is part of Swedbank Group.

For important U.S. disclosures, please reference:

http://www.swedbankfs.com/disclaimer/index.htm

Limitation of liability

All information, including statements of fact, contained in this research report has been obtained and compiled in good faith from sources believed to be reliable. However, no representation or warranty, express or implied, is made by Swedbank with respect to the completeness or accuracy of its contents, and it is not to be relied upon as authoritative and should not be taken in substitution for the exercise of reasoned, independent judgment by you.

Be aware that investments in capital markets - such as in this document - carry economic risks and that statements regarding future assessments are comprehended with uncertainty. You are responsible for such risks alone and we recommend that you supplement your decision-making with that material which is assessed to be necessary, including (but not limited to) knowledge of the financial instruments in question and the prevailing requirements as regards trading in financial instruments.

Opinions contained in the report represent the analyst's present opinion only and may be subject to change. In the event that the analyst's opinion should change or a new analyst with a different opinion becomes responsible for our coverage of the company, we shall endeavour (but do not undertake) to disseminate any such change, within the constraints of any regulations, applicable laws, internal procedures within Swedbank, or other circumstances.

If you are in doubt as to the meaning of the recommendation structure used by Swedbank in its research, please refer to "Recommendation structure". This research report is produced for general distribution to eligible recipients and Swedbank is not advising nor soliciting any action based upon it. If you are not a client of ours, you are not entitled to this research report. This report is not, and should not be construed as, an offer to sell or as a solicitation of an offer to buy any securities. To the extent permitted by applicable law, no liability whatsoever is accepted by Swedbank for any direct or consequential loss arising from the use of this report.

Conflicts of interest

In Swedbank LC&me, internal guidelines are implemented in order to ensure the integrity and independence of the research analysts.

The guidelines include rules regarding, but not limited to: contacts with the companies covered; personal involvement in the companies covered; participation in investment banking activities and supervision and review of research reports. For example:

Research reports are independent and based solely on publicly available information

The remuneration of staff within the Credit Research department may include discretionary awards based on the firm's total earnings, including investment banking income. However, no such staff shall receive remuneration based upon specific investment banking transactions.

Swedbank shall not receive compensation from the company being analyzed for making an investment recommendation or enter into an agreement with the said company to make an investment recommendation.

Company-specific disclosures & potential conflicts of interest

In view of Swedbank's position in its markets, you should assume that Swedbank may currently (or may in the coming three months and beyond) be providing or seeking to provide confidential investment banking services to the companies referred to in this report.

You should note that it may happen that Swedbank, its directors, its employees or its subsidiary companies at various times have had, or have sought, positions; advisory assignments in connection with corporate finance transactions; investment or merchant banking assignments and/or lending as regards companies and/or financial instruments covered by this report. It may also occur that Swedbank LC&I may act as a sponsor in trading with financial instruments covered by this report.

The reader should assume that the report has been reviewed, for the purposes of verification of facts or sequence of facts, by the issuers of the relevant financial instrument mentioned in the report prior to the publication. Such review lead to: change of company name in header, a figure in the peer table was corrected.

Planned updates

An investment recommendation for a company that Swedbank LC&I monitor is normally updated when the company has published an interim report. An update is normally made on the day after publication. In certain cases, a recommendation may be updated in the days leading up to the said report When required, for example if the company has some extraordinary items of news, an investment recommendation may also be updated during the period between the reporting dates.

Reproduction & dissemination

This material may not be reproduced without permission from Swedbank LC&I. This report may not be disseminated to physical or legal persons who are citizens of, or have domicile in, a country in which dissemination is not permitted according to applicable legislation or other decisions.

Reproduced by Swedbank Large Corporates & Institutions, Stockholm 2012.

Address: Swedbank LC&I, Swedbank AB (publ), SE-105 34 Stockholm, Sweden

Visiting address: Landsvägen 40, Sundbyberg, Sweden